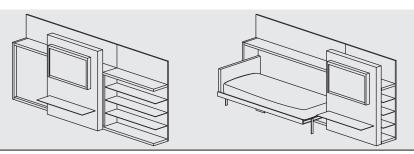


POPPI THEATRE

design giulio manzoni/pierluigi colombo

Transformable system composed by a tilting single bed with slatted bed base and a lateral bookshelf, provided with a sliding cabled panel for TV display /LCD, where cables remain always hidden during its movement. This system can be independent cor integrated in the CLEI Living System.

Dimensions: Closed 3360 x 744 x 1413 mm / 132.3 x 29.3 x 55.6 inches Open 3360 x 1020 x 1413 mm / 132.3 x 40.2 x 55.6 inches Height of bed base 259 mm/10.2 inches Sliding element 1200 x 88 x 1400 mm / 47.2 x 3.5 x 55.1 inches



TECHNICAL INFORMATION

Wooden Structure with adjustable nylon feet.

Bed base with frame in tubular enforced iron and multilayer bent beech wood slats, fixed to the frame with nylon/rubber gaskets. Available mattresses - H cm 18 single mattress cm 85 x 197 weight kg 14-16, in versions springs, memory, memory 7 zones, memory deluxe, latex and mattresses complying with usa relevant regulations. Mechanism of the sliding front panel on aluminium rails and nylon wheels

Available Finishes: Structure: Melamine White Dover, Melamine Whited Oak or Gaphite Oak, Lacquer Clei colours system. Front panel: Melamine White Dover, Melamine Whited Oak or Graphite Oak, Lacquer Clei colours system, Glossy white Dialux. Back panel of the bed always in Melamine White

The shelf fixed on the sliding front panel is always in metal painted aluminium

REMARK - INSTALLATION AND SAFETY

This model is supplied disassembled and its easy installation is supported by comprehensive instructions.

It is compulsory to fix it to the wall, in 2 fixing points, using the proper hardware supplied by CLEI (squares, rawlplugs with diameter 9 mm/0.4 inches and the couple nut-bolt) and following the assembling instructions provided together with the goods A plasterboard is not a suitable wall and the fixation can not be considered safe.

The installator is in charge to test the correct fixing and to provide with a workmanlike installation

The opening system is fixed to the structure with gears that remain perfectly tighten in both the day and the night positions.

Maximum weight supported by shelves: kg. 30 Maximum weight supported by the bed: kg. 150

AVAILABLE FINISHES

Structure and sliding element - Melamine white, oak sabbia, oak moro, perla, tortora. Lacquered as per Cleicoloursystem. Back panel - Melamine white. Lacquered as per Cleicoloursystem.

Front - Melamine white, oak sabbia, oak moro, perla, tortora. Glossy white Dialux. Lacquered as per Cleicoloursystem. shelf attached to the sliding panel - painted aluminum metal.



ACABADOS



The shades of the colours may differ, therefore these lacquer samples are indicative





INNOVAZIONE TECNOLOGICA TECHNOLOGICAL INNOVATION

La rete è realizzata con un profilo scatolare di lamiera tagliata al laser e pressopiegata con componenti in pressofusione e pianale a doghe di legno.

La rete è dotata di un sistema di sicurezza per impedire aperture e chiusure accidentali,

The bed base consists of laser cut, press-brake bent box-shaped sheet metal with die-cast components and a slatted base.

The bed base has a safety system to prevent accidental openings and closings.

FACILITÀ DI INSTALLAZIONE EASE OF INSTALLATION

Grazie al dispositivo di innesto automatico della molla a gas l'installazione della rete nel mobile è facile e veloce.

The gas spring automatic engagement device makes the bed base quick and easy to install into the wooden frame.



FETE / BED BASE

PROTETTA DA BREVETTO PATENT PROTECTED

RETE PRESSOPIEGATA CON SISTEMA DI SICUREZZA

PRESS-BRAKE BENT BED BASE WITH SAFETY SYSTEM



FUNZIONALITÀ ED ESTETICA FUNCTIONALITY AND AESTHETICS

Il sistema di fissaggio del pannello frontale non necessita di ferramenta.

Il piedino, nella posizione verticale del letto, si ripone a filo del telaio.

No hardware required for front panel mounting. When the bed is in the upright position, the leg retracts flush with the frame.

SICUREZZA SAFETY

Dispositivo di sicurezza con sistema di blocco della rete mediante perno ad innesto automatico

Il meccanismo di blocco automatico sia nella posizione verticale che orizzontale del letto, impedisce aperture e chiusure accidentali.

Bed base safety device consisting of an automatic engagement locking pin.

The auto-lock mechanism prevents accidental openings and closings of the bed, both in the vertical and in the horizontal position.

Leva per l'apertura del letto integrata tra fianco e pannello frontale.

Bed opening lever integrated between the side and the front panel. Leva di sicurezza per il blocco automatico del letto aperto e di sblocco manuale per la sua chiusura.

Safety lever for automatically locking the bedience open and manually unlocking to close it.





MECCANISMO E DESIGN MECHANISM AND DESIGN

Meccanismo di articolazione con molle a gas e dispositivo di movimento ammortizzato, totalmente incassato nel fianco del mobile mediante tecnologia brevettata e speciale lavorazione.

Tilting mechanism through gas springs and device that cushions movements, completely contained in the side of the structure, thanks to patented technology and special manufacturing.



REGOLAZIONI ADJUSTMENTS

Per compensare il dislivello del pavimento i piedini della rete sono regolabili in altezza.

To compensate for floor level differences, the bed base legs are height adjustable.

FUNZIONALITÀ E SICUREZZA FUNCTIONALITY AND SAFETY

Il piano scrittoio bascula e senza necessità di rimuovere nulla si posiziona orizzontalmente sotto il letto.

The desktop tilts and with no need to remove anything, it rests horizontally under the bed.

La scaletta si aggancia ad entrambi i letti con innesto di blocco automatico e funge anche da ulteriore supporto portante.

The ladder is secured to both beds by an automatically engaging lock mechanism, and serves as load-bearing support.





The protective barriers recline by means of articulated joints.



Il letto superiore con specifico meccanismo si inclina verso il basso per facilitame Il rifacimento.

The specific mechanism tilts the upper bed down to make easier the bed.








Sistema luce LED in tubolare di alluminio protetto da paracolpi per attutive la chiusura della rete. (LED è conforme alle norme di sicurezza in materia.

Aluminium tube LED lighting system protected by bumpers to cushion the closing of the bed. The LED is compliant with relevant safety regulations.



Dispositivo di blocco della scaletta. Ladder locking mechanism.



Barriere di protezione imbottite e reclinabili.

Reclining padded protective barriers.

FACILITÀ DI UTILIZZO EASE OF USE

Nel modello Oslo con l'apertura del letto automaticamente la seduta avanza e lo schienale si ripone.

In the Oslo model, when the bed is opened the seat automatically comes forward and the back rest folds back.

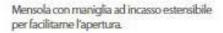


Elemento contenitore sotto la seduta, mod. Swina.


Container under the seat, model Swing.







Shelf with extendible handle to facilitate opening.



Elemento terminale ad angolo porta guanciali; mod. Tango.

End corner element with pillow holder, Tango model.





TECHNOLOGY AND COMFORT

Alla vasta gamma dei letti singoli, intermedi e matrimoniali a scomparsa, con rete a doghe e sempre pronti per l'utilizzo quotidiano, si associa la collezione dei materassi appositamente studiata con alcuni produttori, per coniugare il loro rapporto di peso e dimensioni ai diversi meccanismi di apertura dei letti trasformabili.

Alongside a wide range of single, queen and king size hide-away beds, with slatted base and always ready for daily use, we offer our collection of mattresses specially designed with some manufacturers to match their weight to size ratio with the different opening mechanisms of the transformable beds.